

# 2023 Medium and Large OLED Display Annual Report

Chief Analyst Dr. Choong Hoon YI

Analyst
Chang Ho NOH
Dae Jeong YOON
Jun Ho KIM





61

1.	Key Summary	4	5. OLED Mass Production Capacity Analysis and Forecast
			5.1 Analysis of Mass production Capacity and Investment Timing
2.	Trends in OLED Products	7	5.2 Mass Production Capacity Forecast
	2.1 Tablet PC Trend Analysis		5.3 Mass Production Capacity Forecast by Company
	2.2 Notebook Trend Analysis		5.4 Mass Production Capacity Forecast by Application
	2.3 Monitor Trend Analysis		5.5 Mass Production Capacity Forecast by Generation
	2.4 OLED TV Trend Analysis		
			6. Annual OLED Market Performance Analysis
3.	Analysis of OLED Panel Development Trend	22	6.1 Overall Market Performance Analysis
	by Application		6.2 Market Performance Analysis by Company
	3.2 Trend Analysis for IT by Company		6.3 Performance Analysis by Application
	3.3 Trend Analysis for automobiles by Company		6.4 Market Performance Analysis for OLED TV
	3.4 Trend Analysis for other applications		6.5 Performance Analysis of OLED TV by Size
			6.6 ASP
4.	OLED Line Status Analysis by Company	55	
	4.1 Samsung Display		
	4.2 LG Display		
	4 3 BOF		

4.4 Visionox





/.	Quarterly OLED Market Performance Analysis	85	
	7.1 Overall Market Performance Analysis		
	7.2 Market Performance Analysis by Company		
	7.3 Market Performance Analysis by Application		
	7.4 Market Performance Analysis for OLED TV		
	7.5 Performance Analysis of OLED TV by Size		
	7.6 ASP		
8.	Supply and Demand Analysis of OLED TV		
	8.1 Supply and Demand Analysis of OLED TV by Year		
	8.2 Quarterly Supply and Demand Analysis of OLED TV		
9.	OLED Market Forecast	104	
	9.1 Overall Market Forecast		
	9.2 Market Forecast by Panel Maker		
	9.3 Market Forecast by Application		

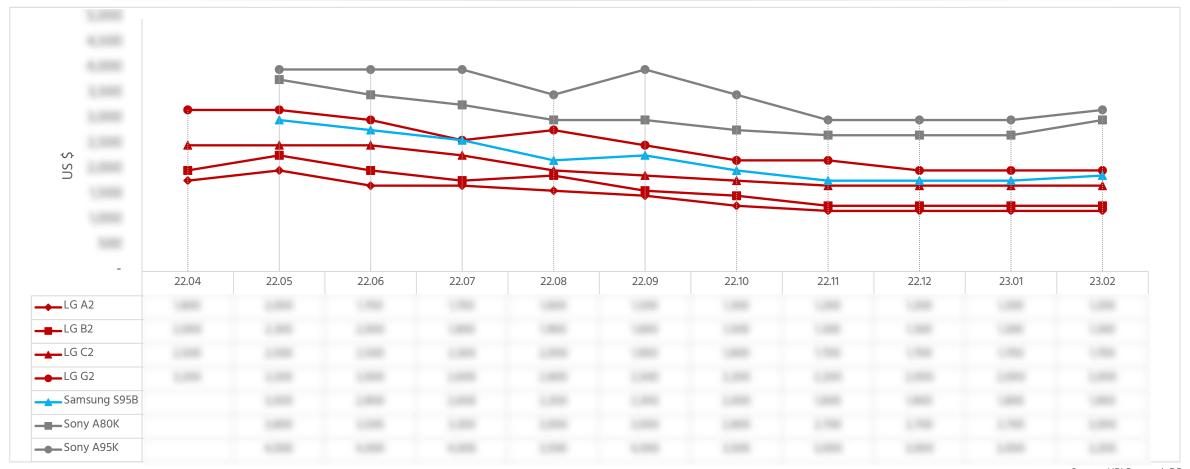
10.	Appendix		109
	10.1 OLED Tablet PC Rel	eased by Year	
	10.2 OLED Notebook Re	eleased by Year	
	10.2 OLED Monitor Rele	ased by Year	
	10.4 OLED TV Products	Exhibited by Year	
	10.5 OLED products for	IT exhibited by year	
	10.6 OLED products for	automobiles exhibited by year	
	10.7 OLED products for	other applications by year	

### 2. Trends in OLED Products

### 2.4 OLED TV Trend Analysis

**Price Trends for OLED TVs in 2022− 65inch** 



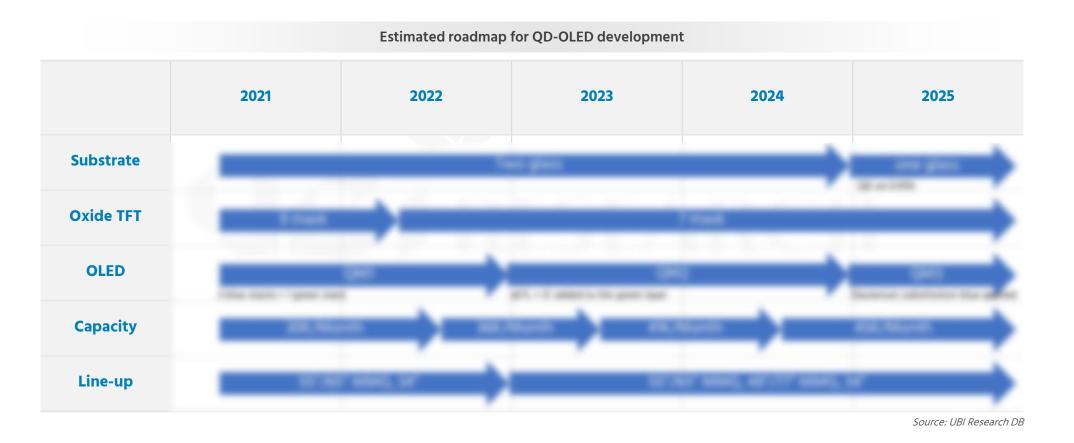


Source: UBI Research DB

# 3. Analysis of OLED Panel Development Trend by Application Product

### 3.1 Analysis of OLED Display Trends for TVs by Company

Samsung Display



# 4. OLED Line Status Analysis by Company

#### **4.3 BOE**

#### **B**12-3

- It is an RGB 2stack tandem OLED mass production line and is expected to start trial production from the third quarter of 2023.
- It is an IT-only line and aims to mass-produce panels for Apple iPad.

#### **B**16

- 8.6G horizontal half cut RGB 2stack tandem line is being planned.
- The location has been confirmed as Chengdu, and the formation of key core personnel has been completed.
- Capacity is 15K/month, and LTPO TFT is being considered as the TFT technology. The concept is to run the ELA scan process twice and not use
  the overlapping part of the scan.
- Horizontal deposition is being prepared as a deposition technology, but the technology direction has not been clearly determined.
- Investment is expected to be decided in 2023.

# 5. OLED Mass Production Capacity Analysis and Forecast

### **5.2 Mass Production Capacity Forecast**

**▼** Yearly Mass Production Capacity Forecast

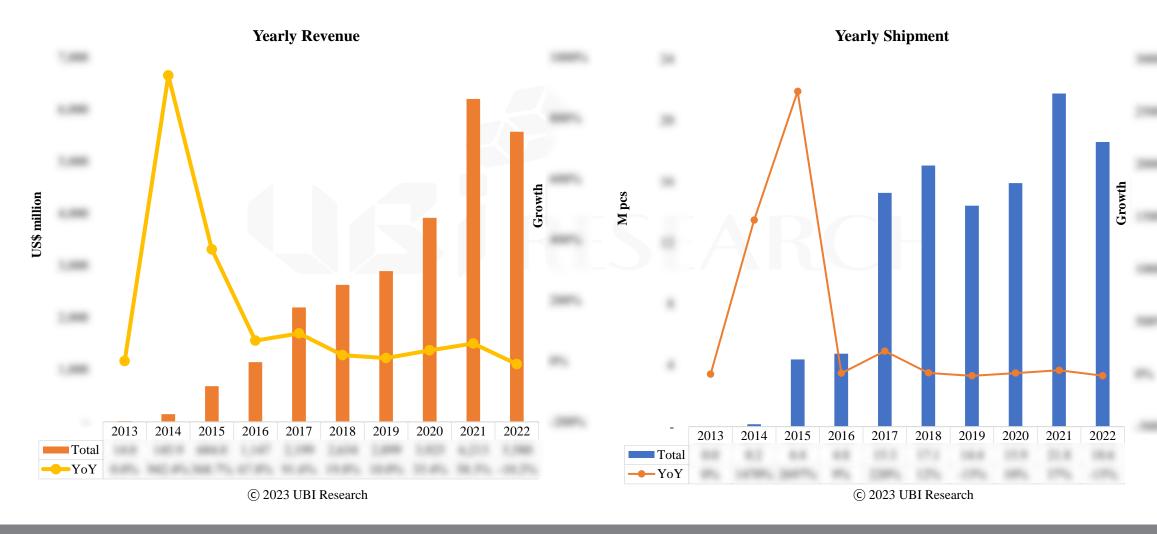


© 2023 UBI Research

# 6. Annual OLED Market Performance Analysis

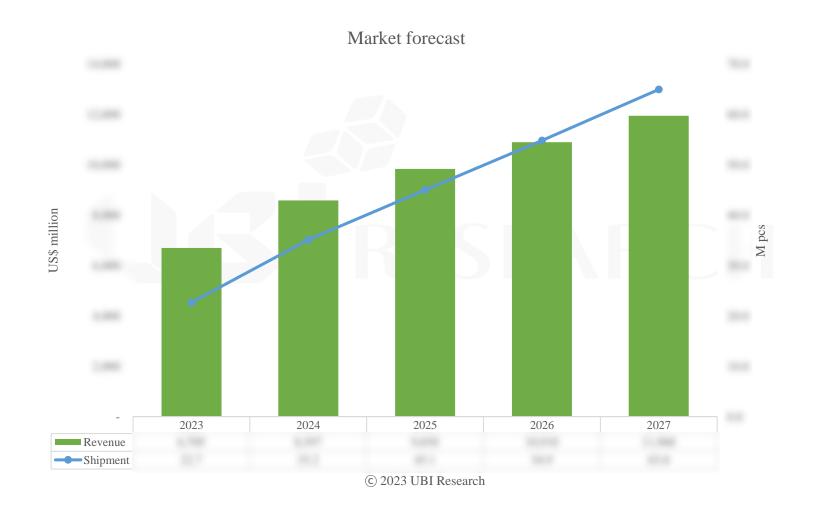
### **6.1 Overall Market Performance Analysis**

Sales and shipment performance



## 9. OLED Market Forecast

### **9.1 Overall Market Forecast**





Chief Analyst

Dr. Choong Hoon YI

Analyst
Chang Ho NOH
Dae Jeong YOON
Jun Ho KIM