QB RESEARCH

Quarterly Medium & Large OLED Display Market Track Sample

2Q, 2024

Chief Analyst Dr. Choonghoon YI

choonghoon@ubiresearch.com Website : www.ubiresearch.com

Table of Contents

- **1. Reference Guide**
- 2. Quarterly Issue
- 3. Line Capacity
- 4. Total Sales Summary
- 5. Quarterly Sales by Company
- 6. Quarterly Sales by Application
- 7. Market Forecast
- 8. Supply and Demand Analysis for TV

1. Reference Guide

Application Covered

- Automotive
- Notebook
- Monitor
- Tablet PC
- TV
- Etc.

Substrate Covered

- Flexible OLED
- Rigid OLED

Nation Covered

- Korea
- China
- Taiwan
- Japan

Actual and Forecast

- Quarterly update
- History : 3-year, Forecast : 5-year

Unit

- Shipments : M pcs
- Revenue : US\$ millions
- Average Selling Price : US\$
- Display Area : (million m²)

× ×	utoSave Off	9- C-		dium & Large OL	.ED Display Market 1	frack_UBIRese • Save	d to this PC \checkmark	2	Search								মণ্ড 🛛	Q -	- ć
File	Home Insert	Page Layout	Formulas Data Re	eview View	Help													Comm	ents 🕑
Paste	Second Copy	Calibri B I U	A^ A` ~ ⊞ ~			란 Wrap Text 臣 Merge & Center t		Number	Conditio	onal Format as ng ~ Table ~	Name 2 Neutral 3	Neutral Normal Styles	Neutral 2 ~ Followed Hy ~	Insert	Delete Format	🞸 Clear 🗸	° AZ ∕ ∕ Sort & Fin Filter ~ Sele		ns Ana D
A1	~ : × ~	fx																	
A		DE	F G H	I.	J K I	M N	0	P Q	R	S T	U	v w x	Y Z	AA	AB AC	AD AE	AF	AG AH	AI
1	/ 🤣																		
1 2 3 4 5 6 7 8 9 10 11 12 13 14 15 16 17 18 19 20 21 22 23 24 25 26 27 28 29 30 31 32 33 34 35 36 37 38 39	UB RESEARC	СН																	
5																			
6	Mediu	m & Larga OLE	D Display Quarterly	Market Track	,														
8		Data Tables	Display Quarterry	Market Hack	x														
9																			
10		<u>y Capacity</u> y Capacity Glass A	Area																
11		y Capacity Glass A																	
12		uarterly Performar																	
14		uarterly ASP Trend																	
15	PIVOT Fo	precast																	
16	Supply &	Demand for TV																	
17																			
18																			
19	-	-	oonghoon@ubiresearch.com																
20	WWW.Ubi	iresearch.com																	
21	[Notice]						7												
22	1. This file	is published by UBI RES																	
23			only, if not, he or she shall compens	sates ten times of the b	buying price due to the vio	lation of the copyright.													
24			e consent of UBI RESEARCH. ARCH and the printing, copying, an	nd binding are governe	ed by the relevant laws.														
25																			
26																			
27																			
28																			
30																			
31																			
32																			
33																			
35																			
36																			
37																			
38																			
39											_	_							

39 < >

Main

Quarterly_Capacity

40 41 42

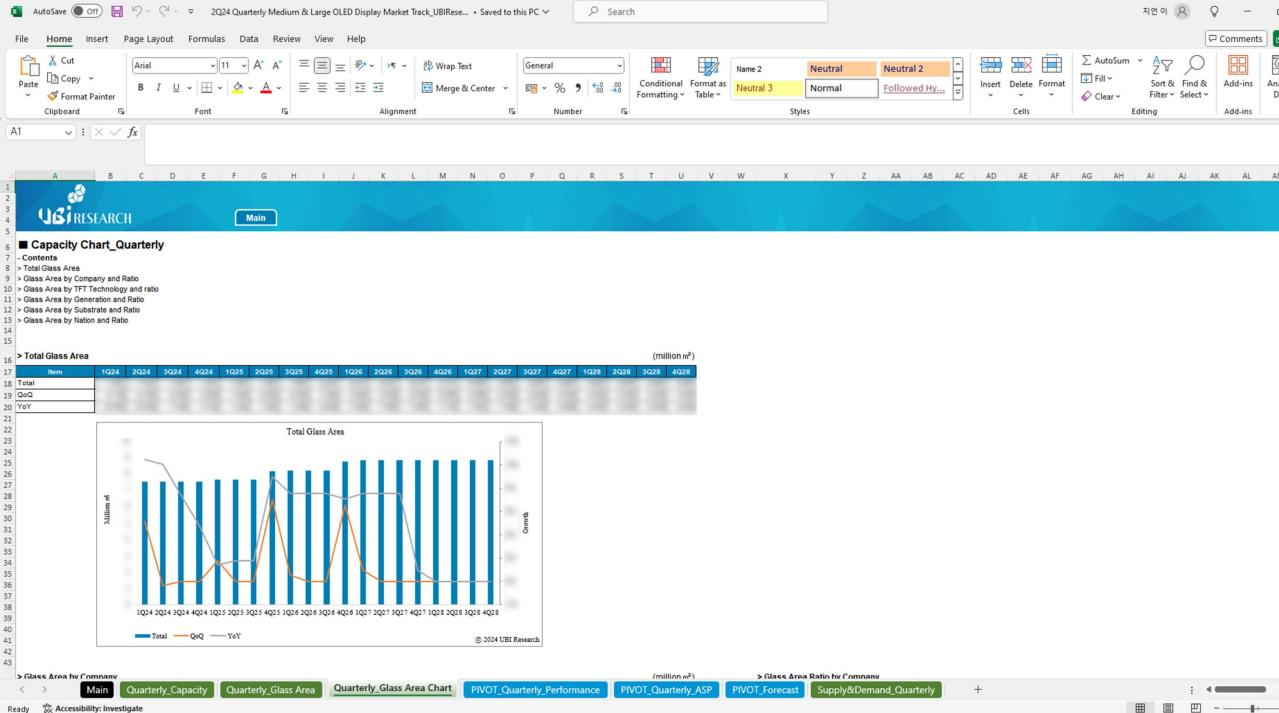
< >

Ready 🕅 Accessibility: Investigate

Main

Quarterly_Capacity

+



×	AutoSa	ive 💽	off	5	~ C' ~	≂ 2Q	24 Quarter	ly Mediur	m & Large	e OLED D	isplay Ma	rket Track	UBIRese.	. • Saved	to this PC	~	2	Search													:	মপ্র প	Q	-	Ċ
File	e Ho	me I	nsert	Page I	Layout	Formulas	s Data	Revie	w Vie	w Hel	lр																						P	Comment	ts 🕑
Pa	uste ∽ ≪	Cut Copy Format board	~ Painter	Cali B			<u>11</u> → A <u>&</u> ~	Λ΄ Α΄ <u>Α</u> ~	= =	· · ·			🖗 Wrap Te			neral - % Num	9 500 ber		Conditional Formatting			13	Neutr Norm		Neutro Follow	al 2 ved Hy	~	nsert D	elete Format	∑ Auto ↓ Fill √ ♦ Clea	ar ~	Sort & F Filter ~ Se	C Find &	Add-ins	G
A1		• :	XV	fx																															
	A		в	с	D	E	F	G	н	1	J	К	L	М	N	0	P	Q	R	S	T	U	V	W	X	Y	Z	AA	AB	AC A	D	AE A	AF A	AG A	AH
1 2 3 4	Qé	di RE	SEAR	CH			Mai	in																											
7 -00	Quart ontents ivot of qua			nd																															
12	ition bstrate		II) ▼ II) ▼																																
	plication Automoti			Q18	2Q18	3Q18 4	Q18 1	Q19 2	2Q19	3Q19	4Q19	1Q20	20,20	3Q20	4Q20	1021	2Q21	3Q21	4021	1022 2	2022 30	Q22 4	Q22 1	Q23 2	2Q23 3	Q23 4	Q23	1Q24							
16 17 🖲																																			
20 21 © 22 ©																																			
23 24 25 © 1 26 27 28 29 30 31 32	τv	_																																	
33																																			
34 35 36 37 38 39 40 41																																			
42	>		Main	Quar	terly_Car	acity	Quarter	ly_Glass	Area	Quart	erly_Glas	ss Area (Chart	PIVOT_0	Quarterl	y_Perfor	rmance	PIVO	OT_Quarte	erly_ASP	PIVOT_	Forecast	Sup	ply&Den	nand_Qua	arterly	+								

A 🚺	utoSave Off 📙	5-	℃~ =	2Q24 Quarter	rly Medium	n & Large OLE	D Display Market	Track_UBIRese • Saved to	o this PC ∽	,∕⊂ Sear	ch								지언 이 🔗	Ŷ	-	Ċ
File	Home Insert	Page La	yout Form	ulas Data	Reviev	w View I	Help														omments	
Paste	Cut Copy ~ ≪ Format Painter Clipboard		i <i>I</i> <u>U</u> ~ │ ∰ Fon			= = = = = =	ॐ	🖶 Merge & Center 👻	General General Num		Formatting *	Format as Table ~	Name 2 Neutral 3	Neutral Normal Styles	Neutral 2 ~ Followed Hy ~	Insert v	Delete Format Cells	∑ AutoSum ↓ Fill ~ ♦ Clear ~ Ed	Sort & Find Filter ~ Selection	d& A sct ∽	Add-ins	Ana
A1	▼! X ✓	fx																				
	AB		C D	E F (GH	1	J	K L	M	N O	PQ	R	S	T U	V W X	Y	Z AA	AB AC	AD	AE	AF	AG

UBiresearch

8 > Pivot of forecast shipment (Mpcs)

Yearly Forecast Shipment

2

7 - Contents

Yearly Forecast Revenue

> Pivot of forecast revenue (US\$ million)

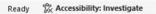
- Contents

Main

10								
11				M pcs				
12	Company IT	Application	Ť	2024	2025	2026	2027	2028
13	BOE	Tablet						
14	LG Display	Automotive						
15		Tablet						
16		TV						
17	Samsung Display	Automotive						
18		Monitor						
19		NB						
20		Tablet						
21		TV						
22	Visionox	Tablet						
23	Total							
24	-							
25								
26								
27								
28								
29								
30								
31								
32								
33								
34	4							
35								
36								
37								
38								
39								
40								
41 42								

Quarterly_Capacity

				US\$ milli	on			
Company	١Ŧ	Application	1T	2024	2025	2026	2027	2028
BOE		Tablet						
■LG Display		Automotive Tablet TV	2					
Samsung Display	1	Automotive Monitor	2					
		NB						
		Tablet TV						
Visionox		Tablet						
Total								

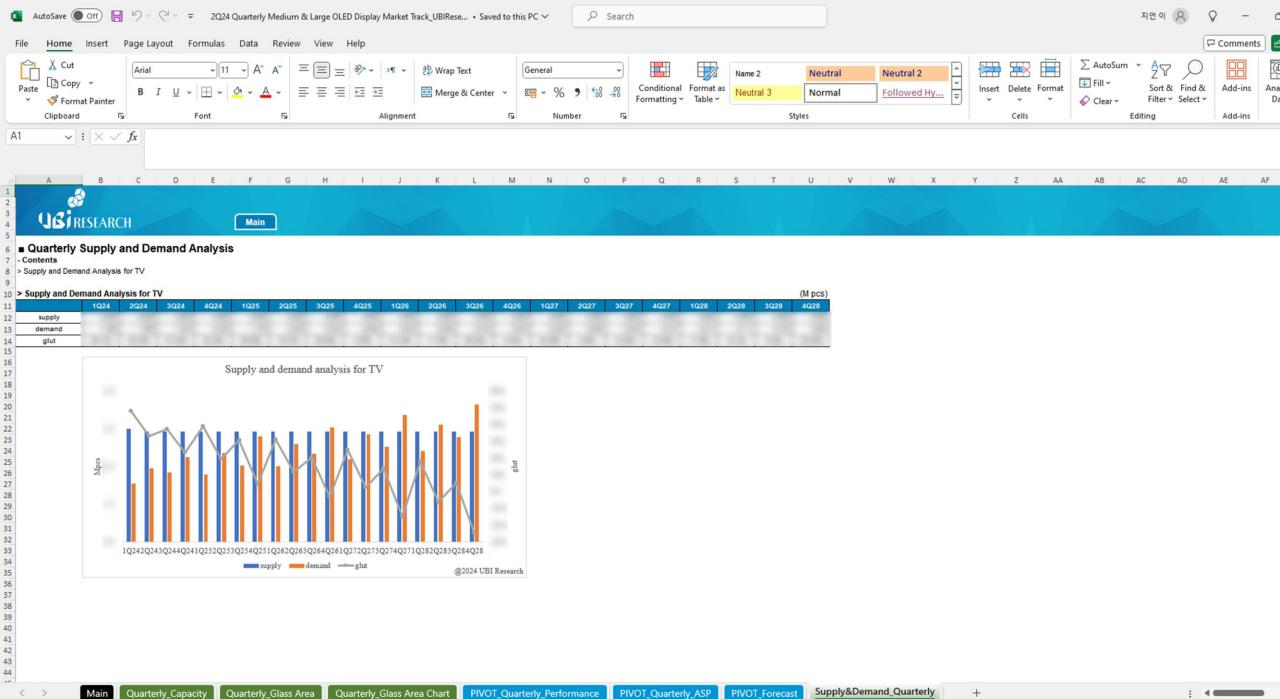


< >

Main

 $^{+}$

⊞



🛠 Accessibility: Investigate Ready

PIVOT_Quarterly_Performance PIVOT_Quarterly_ASP Quarterly_Glass Area Quarterly_Glass Area Chart PIVOT_Forecast

Supply&Demand_Quarterly

⊞

円